# Literacy Pro

# Scholastic Literacy Pro User Guide

Copyright © 2014 by Scholastic Inc. All rights reserved. Published by Scholastic Inc. PDF0583 (PDF)

SCHOLASTIC, SCHOLASTIC LEARNING ZONE, SCHOLASTIC LITERACY PRO, and associated logos are trademarks and/or registered trademarks of Scholastic Inc. LEXILE is a trademark of MetaMetrics, Inc. Other company names, brand names, and product names are the property and/or trademarks of their respective owners.

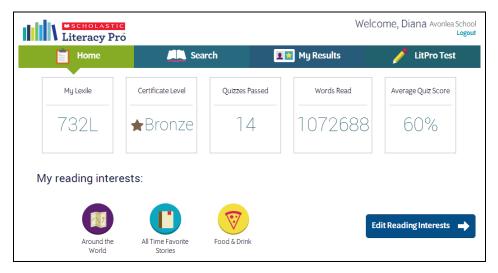


# **Table of Contents**

Overview	5
Logging In	
Scholastic Literacy Pro Home Screen 5	;
Student Software       6         Home Screen       6         Tabs       6         Student Results       7         Reading Interests       7         Recommended Reading List       8         Search       9         My Results       12         LitPro Test       15	
Teacher and Administrator Software18Home Screen18Reports Screen20Search Screen23Settings Screen25Benchmarks Screen28	3
Library Match Screen	)



#### **Overview**



Scholastic Literacy Pro<sup>™</sup> is a browser-based program that assesses students' reading ability and comprehension. It combines a reading assessment that computes students' Lexile<sup>®</sup> measures with a reading management program that includes thousands of quizzes to assess independent reading. The reading assessment is an adaptive test that adjusts to students' responses. Once students start the test, the difficulty level of questions change according to students' performance. When the computer has enough information to generate a Lexile measure, the test stops.

Scholastic Literacy Pro has both student software and teacher software. The student software allows students to generate a Recommended Reading List, take the LitPro Test and book comprehension quizzes, and track their results. The teacher software allows teachers to view quizzes, track student progress, and generate reports for their students and classes. Administrator software allows administrators to view data and measure progress across the entire school.

Scholastic Literacy Pro is accessed through Scholastic Learning Zone (SLZ). For more information on Scholastic Learning Zone, see the **Scholastic Learning Zone User Guide** by clicking the **User Guide** link on the SLZ login page (*page 4*).



# Logging In

earning Zone <sup>®</sup> FIND IT HERE	What is Scholastic Learning Zone? Español Scholastic User Guide
Welcome to Scholastic Learning Zone	Customer Service
School: Avonies School (Change Org) By clicking Enter, I agree to and accept the Privacy Policy Username Password Login Login	Lee-Anne Burkley Phone: 505 857-7223 Ext. 4875 Email: support@icholasticleamingzone.ca
Fugit usersare or passes/IT Are you a group administrator/IT Click have to login. Available in the Zone	
BOOKFLIK	
Learn More Phracy Policy + * © & © 2014 Scholastic	rc. Al Rights Reserved.

Log in to Scholastic Literacy Pro using the SLZ Login Screen.

1. Go to <u>www.scholasticlearningzone.com</u> or your institution's unique login URL. Enter the SLZ profile username and password.

earning Zone	FIND IT HERE		M	rofile Espa	ñol Scholastic	User Guide	Help	
Hi , CJ Cregg Avoniea School (KCVG)								
My Zone					My Stu	dents		١
	Reading	Literacy Pro- Pro			✓ Avoni ▷ Rea ▷ Rea			
BODREELA					Manage us	ers		
Total Usage: Last 4 Weeks								
	Average Session/Student	Average Session Time/Student	Total Time/Student					
Reading	1	3	з					
SRI	2	٥	٥					

2. Click the Scholastic Literacy Pro icon in the My Zone field to open the program.

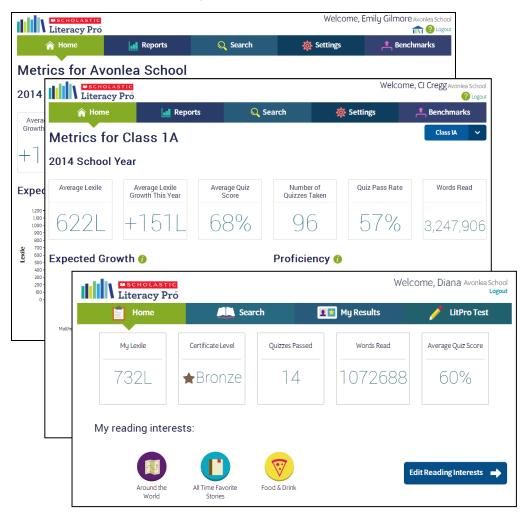
#### **Usage Details**

Total Usage: Last 4 Weeks			
	Average Session/Student	Average Session Time/Student	Total Time/Student
Literacy Pro	7	0	0

The Scholastic Learning Zone Home Screen also shows Usage Details for Scholastic Literacy Pro and all SLZ programs. Use the pull-down menu to view usage data in number of sessions or number of minutes.



## **Scholastic Literacy Pro Home Screen**



After logging in, students, teachers, and administrators arrive at their respective Home Screens. All home screens show links and relevant metrics.

The student Home Screen shows reading interests and the Recommended Reading List.

The teacher and administrator Home Screens show key metrics and two Scholastic Literacy Pro reports. Administrators select benchmarks (*page 28*) and the selected benchmark determines which reports display on the screen. The default benchmark displays the Expected Lexile Growth Report and the Reading Proficiency Report. Other benchmarks display the Lexile Growth Report and the Reading Proficiency Report.



### **Student Software**

#### **Home Screen**

Literacy Pro	5		Welco	ome, Diana Avonlea School Logout
Home	📖 Sear	rch 🔳	My Results	🧪 LitPro Test
My Lexile	Certificate Level	Quizzes Passed	Words Read	Average Quiz Score
732L	★Bronze	14	1072688	60%
My reading inter	ests:			
Around the World	All Time Favorite Stories	Food & Drink	Edd	it Reading Interests 🔸
Here are some	e great books t	o read!		Print 🖨
	ojournalist: A Life J Sparks			
Word C Photojo			rson or event. Mara Lavitt, who is	a photojournalist
		s a typical day in the life of	a successful photojournalist.	Take the Quiz
	ound the World			

The Student Software Home Screen is the first screen students see after login. It displays information and links for students to navigate the software.

#### Tabs

The screen shows four tabs:

- **Home**: This link shows the Home Screen, with student reading interests (*page 7*) and the Recommended Reading List (*page 8*).
- **Search**: This link opens the Search Screen (*page 9*).
- **My Results**: This link shows the Student Results Screen (*page 12*), including LitPro Test and book quiz data.
- LitPro Test: This link opens the LitPro Test. It is only active when students have an available test to take.



#### Student Results

My Lexile	Certificate Level	Quizzes Passed	Words Read	Average Quiz Score
732L	★Bronze	14	1072688	60%

The Student Results bar shows data from student work in Scholastic Literacy Pro. The results are also shown on the My Results tab (*page 12*).

#### **Reading Interests**



The Home Screen also shows reading interests selected by students. To select or edit reading interests, click the **Edit Reading Interests** button.



Select or deselect the interest categories by clicking the appropriate icon. When finished, click **Update My Reading List** (click **Cancel** to close the screen without saving changes). The Home Screen appears again, with the new Reading Interests and updated Recommended Reading List.



#### **Recommended Reading List**

Here are	some great books to read!	:=		Print 🖶
Recommende	ed Fast Find What's New			
	Hattie Big Sky Kirby Larson			
	Lexile: 700L Word Count: 70,192			
	Set against the background of World War I and based loosely on the author's great-grandr the story of a sixteen-year-old orphan girl who tries to manage the requirements of her de Montana.			ls
	In the Past		Take the C	Quiz

The Recommended Reading List shows books recommended for the student, based on their Lexile measure and reading interests.

To display the list with icons and descriptions, click the icon button at the left. To display the recommendations as a list, click the list icon button at the right.

To print the list, click **Print**.

Sort the list using the three filters at the top of the list:



- **Recommended**: Shows a list of recommended books based on the student's Lexile measure and selected reading interests.
- **Fast Find**: Shows titles at the student's exact Lexile measure.
- What's New: Shows new additions to the book and quiz database.

To take the quiz for a book, click the **Take the Quiz** button. This opens the Quiz Screen (*page 9*).



#### Search

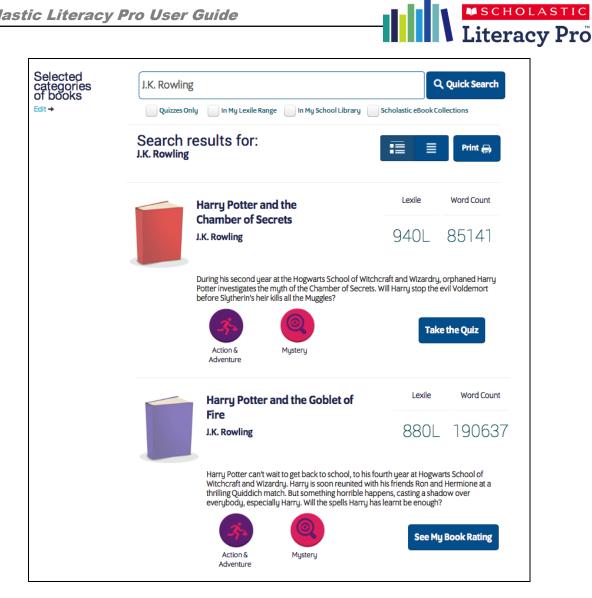
Lite	nolastic racy Pro			We	elcome, Diana Avonlea Schoo Logou
	ome	Search	1	My Results	🥖 LitPro Test
Search					
Enter Book	Title, Author, o	r Keyword		Qs	earch
Quizzes Only	In My Lexile Range	In My School Library	Scholastic eB	ook Collections	
Select cat	egories of boo	ks			
3.		6			
Action & Adventure	Animals & Pets	Famous People	Celebrations	All Time Favorite Stories	
2	V	2	X	35	
Folktales & Legends	Food & Drink	Friends, Family & Growing Up	In the Past	Funny Stories	
$\bigcirc$			Ø		
Everything Else	Music & Art	Mystery	Nature & the Earth	Caring & Sharing	
<b>Þ</b>	$\bigcirc$	Ø			
How Things Work	Science Fiction & Fantasy	Space	Fun & Games	Around the World	
				Q Se	arch

Clicking the **Search** tab opens the Search Screen.

To search for a book and/or quiz by title, author, or keyword, enter the search term in the search field. To limit the search to quizzes, click **Quizzes Only**. To filter the search by Lexile measure, click **In My Lexile Range**. To limit the search to only titles that are in the school's library, click **In My School Library** *(for more information about this feature, see page 29).* To limit the search to only titles that have Scholastic eBook versions (in Literacy Pro Library, BookFlix, and/or TrueFlix), click **Scholastic eBook Collections.** 


To search for books and quizzes by interest category, click the interest icon so it is highlighted and checked.

Click **Search** to start the search.

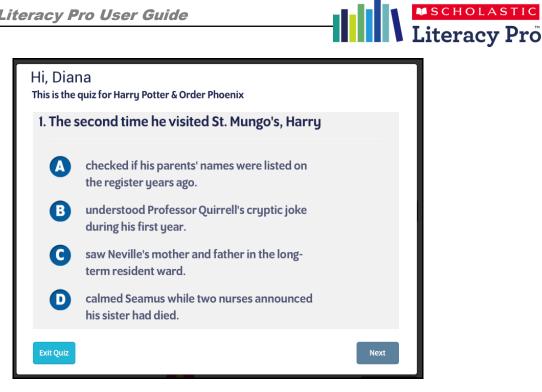


The Search Results Screen shows the search results listed by search term. It also shows the book's Lexile measure, word count, and interest categories. To take the book's quiz, click Take the Quiz.

Depending on the search filters, books may appear on the Search Results Screen even though the student has already taken the quiz for that book. In this instance, the See My Book Rating button replaces the Take the



Quiz button. Click See My Book Rating to view the quiz score and student rating and comments for the book.



After clicking Take the Quiz the Quiz Screen opens.

Read the question, and then click the answer choice. Click Next to move to the next question. Click Exit Quiz to leave the quiz. Any completed answers will not be recorded.

At the last question, click **Finish** to see results.

Congratulations, Diana You Passed!	
Harry Potter & Order Phoenix by J.K.F	Rowling
7 out of 10 correct	70%
What did you think of the book?	
Loved it! Liked it Okay Not Great Leave it	
Do you have any comments about the book?	
Type your comments here	ß
Prends, Farmula	Done

The Results Screen shows the quiz results. Students who pass the quiz may rate the book and record their comments. Click Done to exit the quiz.



#### **My Results**

Literac	astic y Prõ				Welcome, Diar	a Avonlea School Logout
📋 Home	le l	Search	1	My Results	/ u	itPro Test
	Certificate Leve			Words Read	Average Quiz	
732L	★ Bronz	ie 14		U / Z 08 Print My R	esults 🖨 🚦	
Title	Author	Lexile	<u>Word Count</u>	<u>Score Point</u>	ts <u>Date</u>	
Harry Potter & Order Phoenix	J.K. Rowling	950L	257045	70% 49	02 Jan 2014	
	the Dark Arts teacher publicly, and forthco	n-year-old Harry Potte r bent on power, the oming O.W.Ls in his fif that his connection to	Ministry of Ma th year at Hog	gic trying to discr gwarts, but he mu	edit hīm ıst also try to	
					See My B	ook Rating

Clicking **My Results** opens the My Results Screen. The My Results Screen shows all student results for work done in Scholastic Literacy Pro during the current school year.

At the top are the five data points from the Home Screen: the average quiz score, total word count read, number of quizzes passed, certificate level, and student Lexile measure. Certificate levels are set in the Scholastic Literacy Pro program settings (*page 25*).

The screen also lists all of the books read by the student. To display the list with icons and descriptions, click the icon button at the left. To display the recommendations as a list, click the list icon button at the right.



 SCHOLASTIC
Literacy Pro

Title	Author	Lexile	Word Count	Score	Points	Date	
nne Of Green ables (Action)	Elizabeth West	240L	3014	100%	3	12 Dec 2013	See My Book Rating
ing of Endless ight, A	Madeleine L'Engle	810L	83744	80%	13	27 Dec 2013	See My Book Rating
arry Potter & oblet Of Fire	J.K. Rowling	880L	107253	100%	22	19 Dec 2013	See My Book Rating
ittle House on the rairie	Laura Ingalls Wilder	760L	51311	70%	8	12 Dec 2013	See My Book Rating
ittle House in the ig Woods	Laura Ingalls Wilder	930L	32966	80%	5	12 Dec 2013	See My Book Rating

To review student results and ratings and comments on book quizzes, click the **See My Book Rating** button or link.

To print student results, click the **Print My Results** button or printer icon. Choose **Print All My Comments** or **Print Award Certificate** from the pulldown menu.



ana Barry				
Date	Title	Author	Score	Student Ratir
02 Jan 2014	Harry Potter & Order Phoenix This book was awesome and I loved it!	J.K. Rowling	70%	Loved it!
30 Dec 2014	Macbeth Witches parts were weird! But kinda fun and spooky.	William Shakespeare	100%	Liked it
30 Dec 2014	Othelio Long, but so good! Probably better to call it lago, though	William Shakespeare	90%	Loved it!
27 Dec 2013	Ring of Endless Light, A I loved it!!!!	Madeleine L'Engle	80%	Liked it
19 Dec 2013	Harry Potter & Prisoner Azkaba This book was the best! Sirius is my hero!!	J.K. Rowling	100%	Liked it
16 Dec 2013	Harry Potter & Chamber Secrets This book was awesome!	J.K. Rowling	80%	Liked it

Click **Print All My Comments** to open a printable list of the student's books, including results, ratings, and comments, in a separate browser window.

Click **Print Award Certificate** to open a printable award certificate showing the student's current certificate level in a separate browser window.

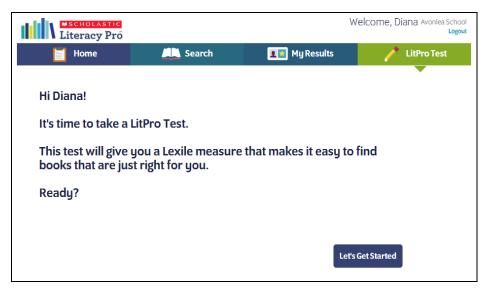


Congratu				
Bronze This certificate is awarded to: Diana Barry				
Tami Taylor Teacher's Signature	January 2, 2014 Date			

To print the book list or the certificate, right-click with the pointer and select **Print Page** from the menu. Book lists and certificates may also be saved to the workstation by selecting **Save Page** from the menu.



#### LitPro Test

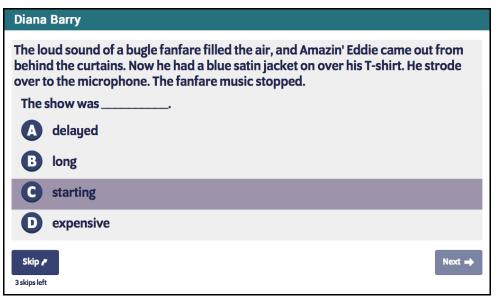


The **LitPro Test** tab launches the LitPro Lexile measure test. This test is only available to students when they have a test available to take, as set in the LitPro Test Settings (*page 25*). The link opens a screen that introduces the LitPro Test. Click **Let's Get Started** to begin the test.

Diana Barry
Directions:
For each item, you will read a short passage and then complete a sentence about what you've read.
Select your answer by choosing the word that best completes the sentence.
When you are ready, select the $\rightarrow$ button or press the Enter key to move on to the next question.
If you want to skip a question, select the skip r button.
You may skip up to three questions.
Exit Let's Get Started

The next screen shows the test directions. The test may begin with practice questions, depending on the LitPro Test Settings (*page 25*). Students may exit the test, and the test session will be saved. Click **Let's Get Started** to continue with the test, or click **Exit** to exit the test.

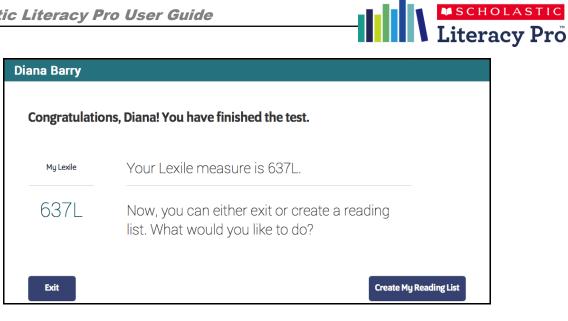




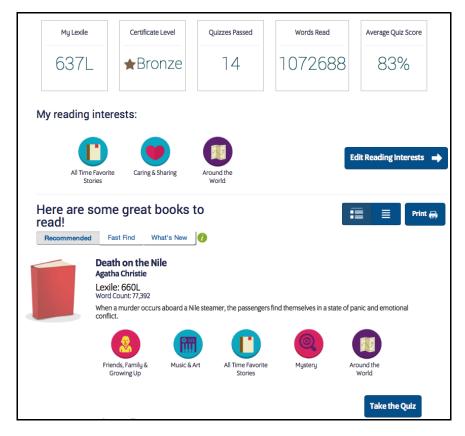
Read each question, and then click the desired answer choice. Clicking a choice activates the **Next** button. Click it to record the answer and move to the next question.

When the practice questions are finished, students see a message saying the rest of the questions will be scored. Click **Go On** to continue.

The scored questions function the same way as the practice questions, but now students have the option to skip questions. Students may skip up to three questions. To skip the question, click **Skip**. Students will see how many available skips they have left onscreen.



When students finish the LitPro Test, they may see their results, depending on the LitPro Test Settings (page 25). Click Exit to exit the test, or to use the Lexile measure to create a Recommended Reading List, click Create My Reading List.



Clicking Create My Reading List takes the student back to the Home Screen (page 6). Students select up to three kinds of books from the Reading Interests, and then click Create My Reading List from the Home Screen to see their Recommended Reading List (page 8).



# **Teacher and Administrator Software**

#### **Home Screen**



After logging in as a teacher or administrator, the Home Screen appears. The Home Screen shows metrics for the school (for administrators) or classes (for teachers) and two Scholastic Literacy Pro reports (*page 20*). Administrators select benchmarks (*page 28*) and the selected benchmark determines which reports display on the screen. The default benchmark displays the Expected Lexile Growth Report and the Reading Proficiency Report. Other benchmarks display the Lexile Growth Report and the Reading Proficiency Report.



A Home 🔄 Reports 🔍 Search 🔅 Settings 📤 Benchmarks

The Teacher and Administrator Home Screens have tabs that link to the four other screens in the Teacher/Administrator Software:

- **Reports**: Click to go to the Reports Screen (*page 20*) and view reports for a school, year/grade, class, or individual student.
- **Search**: Click to use the Search Screen (*page 22*) to search for books and quizzes.
- **Settings**: Click to set program settings (*page 25*) for a school, class, or individual student.
- **Benchmarks**: Click to view or change the Benchmark Proficiency Bands (*page 28*) for a class or school.

The Teacher Home Screen allows teachers with more than one class to change the class view of the Home Screen. Click the class icon on the right side of the screen, and then select the class name from the pulldown menu. The Home Screen will now display data for the chosen class.





#### **Reports Screen**

Literacy Pro			Welco	me, Cl Cregg Avoniea School		
A Home	Reports	Q Search	🔯 Settings	Benchmarks		
Enter a School, Class, or Student:	Reports for Cl					
My Students:	1 student did n	ot complete their last LitPro	Test. Click here to see all alert	s for your students.		
Class 1A     Class 6A	14 A.	Lexile Growth Rep				
			student's Lexile from the first test of s over the course of the year.	the school year to the most		
	<b></b>		2014 School Year	r 🗸 View Report		
	1	Lexile Compared to Norm Report				
		This report compares the st level.	udent's Lexile to the end-of-year Lex	xile norm for that year/grade		
			2014 School Year	r View Report		
		Reading Proficien	cy Report			
		This report shows into whic class.	h proficiency band each student fal	Is compared to the rest of the		
			2014 School Year	r 🗸 View Report		
	1	Expected Lexile G	rowth Report			
			growth expected over a school year measures to the norm for a particul			
			2014 School Year			

The Reports Screen shows the Scholastic Literacy Pro reports for the school, year/grade, class, or student, along with a detailed description of each report.




Grade	<
Junior Kindergarten	
Kindergarten	
Grade 1	
Grade 2	
Grade 3	
My Students:	
▼ Avonlea School	
▼ Reading1	
Diana Barry	
Jed Bartlet	
Luke Cafferty	
Luke Danes	
Lorelai Gilmore	
Julia Graham	
Christopher Hayden	
Josh Lyman	
Matt Saracen	
Anne Shirley	
Julie Taylor	
Charlie Young	

The pull-down menu allows adminstrators to view report data by school, year/grade, class, or student. Click **Grade** and use the pull-down menu to filter data by year/grade level.

Use the school roster trees to filter data by class or student. Click the arrow by a class name to open the roster tree and view a roster of students. Click the student's name to view data for that student.

Teachers and administrators may also search directly for schools,



classes, or students using the Search function.

To search directly for reports for a particular school, class, or student, type the name of the school, class, or student in the search field and click the magnifying glass icon. If there is more than one search result, the Search Results Screen displays all search results containing the search

Enter a School, Class, or Student:		Search Results			
reading	٩	Reading 1 (Class)			
Grade	~	5 ( )			
		Reading 2 (Class)			
My Students:		Reading 3 (Class)			
Avonlea School		Reading 4 (Class)			
		Reading 5 (Class)			
		Reading 6 (Class)			

term. Click the link for the desired search result to view the reports for the school, year/class, or student.

#### Alerts

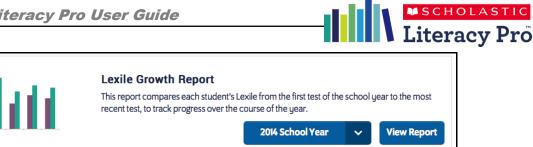
regarding students'

1 student did not complete their last LitPro test. Click here to see all alerts for your students.

data also appear on the Reports Screen when a class or individual student is selected. Scroll over the "students" link to see the students' name. To view all alerts for the class, click the **Click here** link to view the Alerts Report.

The Alerts Report shows students' names along with the alerts that have been recorded by their names. To export the report as a spreadsheet, click **Export**. To print the report, click **Print**.



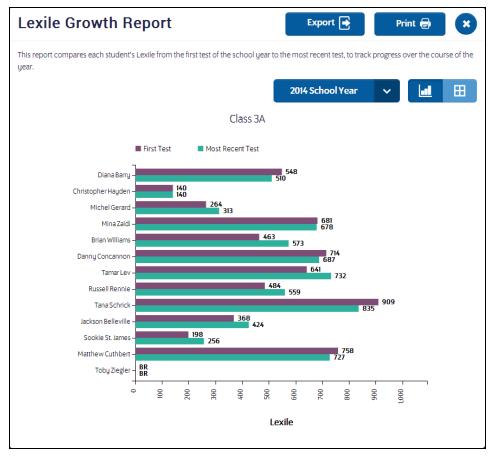


Each Scholastic Literacy Pro report has a field on the Report Screen. Select a time frame (as configured in the Manage Calendar section of Scholastic Learning Zone) for each report by using the pull-down menu within each field.

2014 School Year	~
2014 School Year	
Quarter 1	
Quarter 2	
Quarter 3	
Quarter 4	

Choose the time period the report should cover by clicking the School Year pull-down menu, then choosing a time period.

When a cohort and date range is selected, click View Report to run the report and view it in a separate browser window.



Use the icons to change the report from graph view to table view. To export the report as a spreadsheet, click **Export**. To print the report, click Print. Click the "X" icon to close the report.





#### Search Screen

Literacy Pro			Welcon	ne, CJ Cregg Avonlea School
🏫 Home	Reports	🔍 Search	🔅 Settings	📥 Benchmarks
Search				
Enter Book Title or Author		Q Search		
Quizzes Only	,,	Scholastic eBook Collections		
Select Educational Levels Lower Primary Middle Upper Primary Secon	e Primary	dile Range	Points Range	
Select Categories				<u> </u>
Action & Adventure All Time Favorite Stories In the Past Mystery Science Fiction & Fantasy	Animals & Pets Folktales & Legends Funny Stories Nature & the Earth Space	Famous People Food & Drink Everything Else Caring & Sharing Fun & Games	Celebrations Friends, Family & Gro Music & Art How Things Work Around the World	wing Up
				Q Search

The Search Screen allows teachers and administrators to search for books and quizzes within Scholastic Literacy Pro.

To search directly for books and quizzes, enter the title or author in the Search field and click **Search**. To filter the search to quizzes only, click the **Quizzes Only** checkbox and click **Search**. To limit the search to only titles in the school's

library, click the **In My School Library** checkbox. Click **Additional Search Options** to view more search filters. Click **Clear all** to clear all search criteria.

Additional Search Options

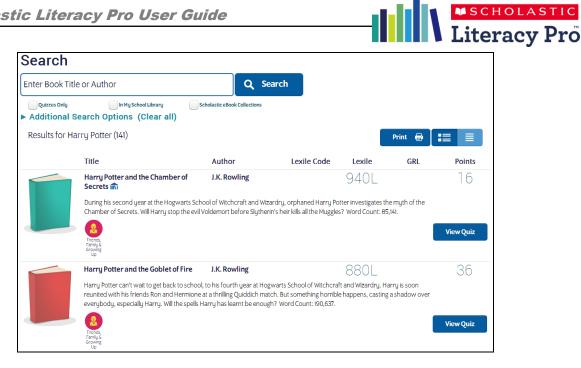
elect Educational Levels		Lexile Range	Points Ra	nge	
Lower Primary Middl Upper Primary Second	e Primary ndary	-		-	
elect Categories				1	1
Action & Adventure	Animals & Pets	Famo	ous People	Celebrations	
All Time Favorite Stories	Folktales & Legen	ds Food	l & Drink	Friends, Family & Growing Up	
In the Past	Funny Stories	Even	ything Else	Music & Art	
Mystery	Nature & the Earth	Carin	ng & Sharing	How Things Work	
	Space		Games	Around the World	

Click the checkboxes to filter the search by education level or category. Enter a Lexile range or point range\* to filter the search by these criteria.

To filter the search by categories for younger or older readers, click the young or old category icon.



When the search filters are selected, click **Search**.



Search results appear below the search fields. Click View Quiz to view the quiz and answer key for the selected book. View Quiz shows all questions (up to 30 questions per quiz), though students see only ten randomly selected questions at a time.

To view the search results as a list, click the list (right) icon. To toggle back to the full search results, click the list with details (left) icon.



Search	ו						
Enter Book	Title or Author		Q Search				
	ly In My School Library al Search Options (Clear all) r Harry Potter (141)	Scholastic eBoo	ok Collections			Print 🖶	
Library	Title	Author	Lexile Code	Lexile	GRL	Points	
in	Harry Potter and the Chamber of Secrets	J.K. Rowling		940L		16	View Qui
	Harry Potter and the Goblet of Fire	J.K. Rowling		880L		36	View Quiz

To print the list, click Print. This opens the list in printable form in a separate browser window. Right-click in the browser window that contains the list, and select Print Page from the menu.

	Literacy Pro						
CJ Cre	99						
Class 1A, Cla	ass 1B						
Library	Title		Author	Lexile Code	Lexile	GRL	Points
<b>i</b>	Harry Potter and the Chamber of Secrets	J.K. Rowling			940		16
	Harry Potter and the Goblet of Fire	J.K. Rowling			880		36

\*Note: The ability to search and sort by GRL and point value may not be available to customers in certain countries.



#### **Settings Screen**

Literacy Pro			Welc	ome, Cl Cregg Avonlea School
🏫 Home	📊 Reports	🔍 Search	🔅 Settings	📩 Benchmarks
Enter a Class or Student	Class 1A LitPro Test Setting	<b>3</b> 5:	•	Save 📏
My Students: Class 1A Class 1B	Minimum number of da	ys between completed tests:	Allow students to see their	reading list
	Require students to tak	e practice test	✓ Limit reading list to titles wi	th book quizzes
	Limit reading list titles to	o only those in the school library 🕧	Limit practice test to one pe	erstudent
	Limit number of books i	n reading list to:	Allow students to change re	eading interests
	Show student Lexile me	asure after test completion		
	Book Quiz Setting	s:		
	Jisplay incorrect answe	ers	Restrict number of quiz atte	empts to: 3
	Allow student to print	rint certificate	Vumber of days between q	uiz attempts: 7
	Quiz pass mark: 70	)	<ul> <li>Allow students to search ot</li> <li>Lower Primary</li> <li>Middle Primary</li> <li>Upper Primary</li> <li>Secondary</li> </ul>	ıtside educational level 🥡
	Awards are based	On: Points Earned	v ()	
	<b>Gold *</b> 500	Silver         Bronze           *         *           250         100	<b>€ 100 € 1</b>	<b>Blue</b> ★ 25

	۹
My Students:	
▼ Reading1	
Diana Barry	
Jed Bartlet	
Luke Cafferty	
Luke Danes	
Lorelai Gilmore	
Julia Graham	
Christopher Hayden	
Josh Lyman	
Matt Saracen	
Anne Shirley	
Julie Taylor	
Charlie Young	
Reading 6	

The Settings Screen allows teachers and administrators to set Scholastic Literacy Pro program settings for a school, class, or student. (Administrators can set program settings for all three; teachers for their classes or students only.)

To change program settings for a school, class, or student, enter the school, class, or student name in the search bar and click the search icon. Teachers may also use the roster tree to set program settings for individual classes or students (administrators will see the school name in their roster tree, as well).

The school, class, or student name appears at the top of the screen.

LitPro Test Settings:	
Minimum number of days between completed tests:	Allow students to see their reading list
Require students to take practice test	Limit reading list to titles with book quizzes
Limit reading list titles to only those in the school library i	Limit practice test to one per student
Limit number of books in reading list to:	Allow students to change reading interests
Show student Lexile measure after test completion	

The first set of program settings are for the LitPro Test. Click the checkbox next to each LitPro Test Setting to enable the setting.

- **Minimum Number of Days Between Completed Tests**: Click to set a minimum number of days between LitPro Tests, and then enter the date limit number in the text field. The default limit is 50 days.
- **Require Student to Take Practice Test**: Click this to require students to answer practice questions at the beginning of every LitPro Test.
- Limit Reading List Titles to Only Those in the School Library: Click this to limit the titles in student reading lists to only those that have been matched to the school library using the Library Match feature.
- Limit Number of Books in Reading List: Click the checkbox to limit the books in students' reading lists, and then enter the limit in the text field.
- Show Student Lexile Measures After Test Completion: Click to allow students to view their Lexile measures after they finish the LitPro Test.
- Allow Students to See Their Reading List: Click to allow students to see their reading lists.
- Limit Reading List to Titles With Book Quizzes: Click this to limit students' reading lists to only books with quizzes.
- Limit Practice Test to One Per Student: Click to limit students to one practice test. If this is checked, the student will take a practice test before the first ever LitPro Test, but not on any subsequent tests.
- Allow Students to Change Reading Interests: Click the checkbox to activate reading interest selection.

Click **Save** to save the LitPro Test settings. Click **Restore Defaults** to revert all choices to the default settings.

A SCHOLASTIC

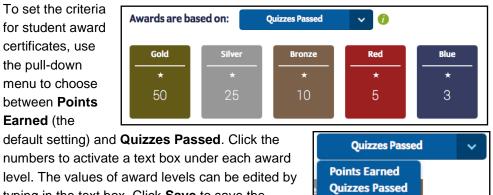
The Book Quiz Settings allows teachers and administrators to set parameters for students' book quizzes. Activate each Book Quiz Setting by clicking the checkbox next to the setting.

<sup>r</sup> Guide	SCHOLASTI
	Literacy P
Book Quiz Settings:	
Display incorrect answers	Restrict number of quiz attempts to: 3
Allow student to print	Number of days between quiz attempts: 7
Quiz pass mark: 70	Allow student to search outside educational level Lower Primary Middle Primary Upper Primary Secondary

- Display Incorrect Answers: Allows students to see their incorrect answers when reviewing their quiz results. The default setting is checked.
- Allow Students to Print: Allows students to print their reading list, book ratings, and comments. The default setting is unchecked.
- Allow Student to Print Certificate: Allows students to print their award certificates. The default setting is unchecked.
- Quiz Pass Mark: Sets the passing mark for book guizzes. Use the arrows or type in the text field to set the mark. The default setting is 70%.
- Restrict Number of Quiz Attempts: Sets the number of times students may attempt a particular book quiz, and then enter the limit in the text field. The default setting is checked at three attempts.
- Number of Days Between Quiz Attempts: Sets the number of days between students' attempts at a particular guiz. The default setting is checked and set at 7 days.
- Allow Student to Search Outside Educational Level: Allows students to search outside their grade's educational level. This expands a list to show additional checkboxes and educational levels. Click the boxes to choose the educational levels students may access.

Click **Save** to save the settings. Click **Restore Defaults** to revert to the defaults.

To set the criteria for student award certificates, use the pull-down menu to choose between Points Earned (the



typing in the text box. Click Save to save the settings.



#### Benchmarks Screen

🏫 Home	Reports	🔍 Search	🄯 Se	ettings 4	Benchmark
School or Class	Benchma	rk Proficien	cy Bands	for Class 1	A
	۹	Default	~		
Students:		Below Basic	Basic	Proficient	Advanced
Class 1A Class 6A	Grade 1	BR-BR	BR-BR	100-400	401 <del>+</del>
	Grade 2	BR-BR	100-299	300-600	601 <del>+</del>
	Grade 3	BR-249	250-499	500-800	801 <del>+</del>
	Grade 4	BR-349	350-599	600-900	901 <del>+</del>
	Grade 5	BR-449	450-699	700-1000	1001 <del>+</del>
	Grade 6	BR-499	500-799	800-1050	1051 <b>+</b>
	Grade 7	BR-549	550-849	850-1100	1101+
	Grade 8	BR-599	600-899	900-1150	1151+
	Grade 9	BR-649	650-999	1000-1200	1201 <b>+</b>
	Grade 10	BR-699	700-1024	1025-1250	1251 <b>+</b>
	Grade 11	BR-799	800-1049	1050-1300	1301+

The Benchmarks Screen is where teachers may view and administrators may edit the Scholastic Literacy Pro proficiency bands. Only administrators may change the benchmark proficiency bands applied to a school or class.

The four proficiency bands are:

- **Advanced**: Students scoring in this range exhibit superior performance when reading text that is year/grade-level appropriate.
- **Proficient**: Students scoring in this range exhibit competent ("year/grade-level") performance when reading text that is year/grade-level appropriate.
- **Basic**: Students scoring in this range exhibit minimally competent ("below year/grade-level") performance when reading year/grade-level appropriate text.
- **Below Basic**: Students scoring in this range do not exhibit minimally competent performance when reading year/grade-level appropriate text.

Choose which benchmark settings to apply by using the pull-down menu and clicking the setting. This changes the displayed benchmarks. Note that the benchmark selected will control which reports are viewable on the Home screen.

Default	~
Default English Language Learners	



# Library Match Screen

To access the Library Match feature, click the Library Match icon in the upper right. This feature is only available to site administrators.



Literacy Pro					Welcome, Emily Gilmore Avonlea Schoo		
🏫 Home	<b>Reports</b>		🔍 Sea	nch		🔅 Settings	📥 Benchmarks
Match Your I	_ibrary Books						
results and student reading li	our library to match them to books and sts will indicate if a title is in your school a copy of a title to read. You can also filt	's library with a sm	iall icon (航) si	o students			
For information on matching	, click here.						
Download a sample file							
Choose File		Select					
Unload							
Upload							
	mmary						
Library Match Sur	mmary ol library are matched in Scholastic Lite	racy Pro.					
Library Match Sur 2,090 total titles in your scho Download full list	ol library are matched in Scholastic Lite	racy Pro.					
Library Match Sur	ol library are matched in Scholastic Lite	racy Pro.					
Library Match Sur 2,090 total titles in your schoo Download full list	ol library are matched in Scholastic Lite	racy Pro. Successful Matches	No Matches Found	Date Uploaded	Uploaded By		
Library Match Sur 2090 total titles in your scho Download full list Review Close Matche	ol library are matched in Scholastic Lite	Successful	Matches				
Library Match Sun 2090 total titles in your schoo Download full list Review Close Matches File Name	s Status	Successful Matches	Matches Found	Uploaded	By		
Library Match Sun 2090 total titles in your schor bownload full list Review Close Matcher File Name sample_library_csv library_cleaned.csv	s Status Done	Successful Matches 9 books	Matches Found 3 books 6,526 books	Uploaded	By Emily Gilmore Emily		
Library Match Sun 2090 total titles in your school bownload full list Review Close Matcher File Name sample_library.csv	S Status Done Done Done	Successful Matches 9 books 2,156 books	Matches Found 3 books 6,526 books	Uploaded 16 Jun 2014 07 May 2014	By Emily Gilmore Emily Gilmore Emily		

The Library Match screen is where administrators may upload a list of books from their school library to match them to books and quizzes in Literacy Pro. Titles that are matched will display with a small icon next to them in search results and Recommended Reading Lists.

Once a file is uploaded, the results will display in a table, showing the file name, status, number of successful matches, number of unsuccessful matches, date uploaded, and the administrator who uploaded the file. Clicking on the number of successful or unsuccessful matches will prompt a CSV download of the titles that were successfully or unsuccessfully matched.

The Library Match Summary shows the total number of titles that have been matched in Literacy Pro. Click **Download full list** to download a CSV file of all the titles that have been matched.



If titles in the import file were not an exact match to the titles in Literacy Pro, the **Review Close Matches** button will appear. Click the button to view the Review Close Matches screen.

Review Close Matches				
The imported books below did not exactly match any books in Literacy Pro. Review the possible close matches listed next to each book. If a possible match is the correct book, select it. If none of the possible matches are correct, select <b>None of the above.</b> To view more possible matches, click <b>View more.</b> Your selections will automatically be saved.				
Imported book	Possible book matches			
Great Beak Lake	<ul> <li>Great African American-Olympic (960L)</li> <li>Shaun Hunter</li> </ul>			
	<ul> <li>Great Aussie Inventions (1040L)</li> <li>Amy Hunter</li> </ul>			
	○ Great Bear Lake (750L) Erin Hunter			
	Great Bear Lake (Seekers) (750L) Erin Hunter			
	○ None of the above			
	Clear selection			
	Save and continue >			

Imported titles will show alongside possible matches from the Literacy Pro database. If a possible match is the correct book, select the radio button next to that title. If none of the possible matches are correct, select **None of the above**. To view more possible matches for a title, click **View more**. Click **Clear selection** to clear the selected radio button.

Click **Save and continue** to save the selections and move to the next page of matches. Titles that are marked as a match will now appear in search results and Recommended Reading Lists as matched.



# **Customer Support**

For questions or other support needs with Scholastic Learning Zone and its affiliated products, contact Scholastic Customer Support to speak to a representative.

For Central and South America, the Caribbean, Europe, the Middle East, and Africa:

- From within the United States: 1-573-632-1687
- From outside the United States: 1-646-330-5288
- By email: <a href="mailto:support@scholasticlearningzone.com">support@scholasticlearningzone.com</a>

For Canada:

• By email: <a href="mailto:support@scholasticlearningzone.ca">support@scholasticlearningzone.ca</a>

For Asia:

• By email: <u>slzsupport@scholastic.asia</u>

For Australia:

- By phone: 1800 021 233
- By email: <u>customer\_service@scholastic.com.au</u>

For New Zealand:

- By phone: 09 274 8112
- By email: <a href="mailto:schools@scholastic.co.nz">schools@scholastic.co.nz</a>

For the United Kingdom:

- By phone: 0845 603 9091
- By email: <a href="mailto:readingpro@scholastic.co.uk">readingpro@scholastic.co.uk</a>

For answers to specific questions about using Scholastic Learning Zone and associated Scholastic products, click **Help** at the top of the Scholastic Learning Zone Dashboard.